
The Essential Guide To Passing Your California DMV Motorcycle License Tests

If you're looking to get your motorcycle license in California, you'll need to pass both a written test and a skills test. The written test covers topics such as motorcycle safety, laws, and regulations. The skills test assesses your ability to operate a motorcycle safely on the road.



The Essential Guide to Passing Your California DMV Motorcycle License Tests by Daniel Harman

★ ★ ★ ★ 4.5 out of 5 Language : English File size : 9588 KB Text-to-Speech : Enabled Screen Reader : Supported Enhanced typesetting: Enabled Word Wise : Enabled Print length : 54 pages Lending : Enabled



This guide will provide you with everything you need to know about preparing for and passing your California DMV motorcycle license tests.

Preparing for the Written Test

The first step to passing the written test is to study the California Motorcycle Handbook. This handbook covers all of the topics that will be on the test, including motorcycle safety, laws, and regulations.

Once you've studied the handbook, you can take practice tests to help you identify areas where you need more study. There are many practice tests available online, as well as at your local DMV office.

Taking the Written Test

The written test is a 50-question multiple-choice test. You must answer at least 40 questions correctly to pass.

Here are some tips for taking the written test:

- Arrive at the DMV early so you have plenty of time to fill out the necessary paperwork and take the test.
- Bring a pencil and a calculator with you.
- Read each question carefully and make sure you understand what is being asked.
- If you're not sure about an answer, guess! You have a 50% chance of getting it right.

Preparing for the Skills Test

The skills test is a three-part test that assesses your ability to operate a motorcycle safely on the road. The three parts of the test are:

- 1. Basic control test: This test assesses your ability to start, stop, and turn a motorcycle.
- 2. Obstacle avoidance test: This test assesses your ability to avoid obstacles while riding a motorcycle.

3. Riding course test: This test assesses your ability to ride a motorcycle in a safe and controlled manner.

To prepare for the skills test, you can take a motorcycle safety course. These courses are offered by the DMV and by private companies.

You can also practice riding a motorcycle on your own. However, it is important to practice in a safe environment, such as an empty parking lot.

Taking the Skills Test

The skills test is conducted by a DMV examiner. The examiner will give you instructions for each part of the test.

Here are some tips for taking the skills test:


- Arrive at the DMV early so you have plenty of time to fill out the necessary paperwork and take the test.
- Bring your motorcycle and a helmet with you.
- Wear appropriate clothing for riding a motorcycle, such as long pants, a long-sleeve shirt, and closed-toe shoes.
- Follow the examiner's instructions carefully.
- If you make a mistake, don't panic. Just recover and continue riding.

Getting Your Motorcycle License

If you pass both the written test and the skills test, you will be issued a California motorcycle license. Your license will be valid for five years.

Congratulations on getting your motorcycle license!


Getting your California motorcycle license is a great way to enjoy the freedom of the open road. By following the tips in this guide, you can increase your chances of passing your DMV motorcycle license tests.



The Essential Guide to Passing Your California DMV Motorcycle License Tests by Daniel Harman


★ ★ ★ ★ ★ 4.5 out of 5 Language : English File size : 9588 KB Text-to-Speech : Enabled Screen Reader : Supported Enhanced typesetting: Enabled : Enabled Word Wise Print length : 54 pages Lending : Enabled





Hate In The Homeland: Exploring the Alarming Rise of Domestic Extremism in the United States

In recent years, the United States has witnessed a disturbing surge in domestic extremism, characterized by violent acts, hate-filled rhetoric,...



My Golf Blog Revolution: Open Stance

Are you ready to revolutionize your golf game? The Open Stance technique is a game-changing approach that can transform your swing, improve accuracy, and boost power....